

# ZOO BOISE GUIDED FIELD TRIP FULL TEACHER GUIDE





### WHAT'S IN THE GUIDE?



Pricing & Group Info

**Chaperone Info** 

Bus Info & Map

Day of Field Trip

- Visual Outline
- Photo Outline

Zoo Etiquette

Educator Resources

Contact Info

# HOW TO BOOK YOUR GUIDED FIELD TRIP

View our availability and reserve your spots <u>HERE</u>.




#### **Multiple Classes?**

You may select more than one time slot back-to-back if you have multiple classes attending.

#### Other Needs?

Contact us at <u>zooeducation@cityofboise.org</u> to discuss specifics or logistics for your trip.



# Have you been teaching adaptations, life cycles, or habitats?

Explore the zoo with us and learn how we meet the needs of the animals under our care, stories about our individual animals (how did our crocodile Pandora get her name?), and how you can bring conservation back to your school.



#### PRICING & GROUP INFO

#### <u>Cost = Guided Program + Zoo Admission</u>

- \$11 per student
- \$5.50 per staff & chaperones
- \$5.50 per Zoo Boise student member

This price is available to public schools and registered 501(c)(3) nonprofit organizations that provide services to youth and communities in Idaho.

More details on the Teacher Payment-Info Form

#### **Group Size**

- Minimum is 12 students, maximum is 30 students at one time.
- Guided groups require one chaperone for every ten students.
- To arrange back-to-back or concurrent programs for larger groups, include details in the <u>online form for scheduling</u>.
  - We will contact you to arrange logistics specific to your group's needs.

Additional info can be found on the Teacher Payment-Info Form with the online form for scheduling and your confirmation/reminder emails from us.

Questions? Other considerations?

First time visiting Zoo Boise for a field trip?

First time planning a field trip???

Email zooeducation@cityofboise.org



#### CHAPERONE INFORMATION

#### PAYMENT

Is your school or organization paying for Adult Chaperones?

- If yes, include with your payment at time of arrival.
- If no, advise them in advance they are to pay separately upon arrival.\*

  \*They will be charged the general admission rate of \$13.00 (starting October 1st)

#### ARRIVAL & PARKING

Chaperones will be directed by zoo staff where to wait in Julia Davis Park until your school arrives – not in front of the zoo.

- Parking passes available for visits over two hours.
- Pay at front gate if school is not paying for their entry.

#### ETIQUETTE

Guided groups require one chaperone for every ten students, 1:10 ratio.

- Teachers: assign groups before arriving at the zoo.
- Chaperones are expected to guide and manage students and demonstrate appropriate behavior while in the zoo.
- Review Zoo Etiquette page and Zoo Etiquette video with your students.

#### ENTRY/EXIT

- Discuss lunch plans, departing times, and meeting location with chaperones, students, and bus drivers.
- Choose a meeting area away from zoo entrance and gift shop exit.
- Zoo Boise will not make any announcements to gather your group.
- All groups must exit through the Gift Shop, NOT the Front Gate.
- Chaperones may get a stamp for re-entry either for themselves or for their assigned group.





## Visual Outline

#### IT'S FIELD TRIP DAY!!!



Bus: Follow Bus Route Map & Parking Do NOT drop off at front of the Zoo!!!



Chaperones: Know payment plans with school & get parking passes from Zoo Staff



Teacher: Bring payment to Front Gate



All: Wait in Julia Davis Park for Zoo Staff to direct your group. Discuss plans for lunch, departure, etc.



Teacher: Line up your classes & remind them of zoo etiquette.



We will guide you into the zoo...let's go!

#### **Photo Outline**


# FIELD TRIP at Zoo Boise



Bus: Follow Bus Route Map & Parking Do NOT drop off at front of the Zoo!!!

Chaperones: Know payment plans with school & get parking passes from Zoo Staff

> Teacher: Bring payment to Front Gate



All: Wait in Julia Davis Park for Zoo Staff to direct your group. Discuss plans for lunch, departure, etc.



Teacher: Line up your classes & remind them of zoo etiquette.

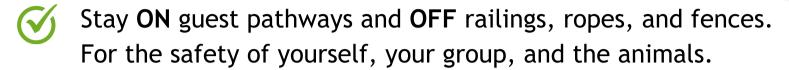


We will guide you into the zoo...let's go!

### ZOO ETIQUETTE

#### **DO...**





Respect all zoo animals, staff, and property!

Watch this video with your students before your field trip day.



#### DO NOT...

Do NOT tap on the glass!

Do NOT throw objects (including food, plants, or coins) into animal habitats.

Do NOT feed, chase, or touch free roaming animals (ducks, geese, squirrels, etc.)

If you do not follow these guidelines, your group will be asked to leave Zoo Boise.



#### ETIQUETTE REMINDERS

You will have a better chance of seeing animals up-close if you:



### Give them space 🛬





Use soft voices





CONSERVATION EDUCATION RECREATION

#### **CONTACT US:**

& (208) 608-7746 or 608-7741

zooeducation@cityofboise.org

355 Julia Davis Drive, Boise, ID 83702

<u>zooboise.org/education</u>